

## Are you still feeling pain?

Are you still feeling pain even though you've made adjustments to your workstation? Speak to your health and safety advisor.

Still unsure? Contact:

Log into Healthy Working to help your advisor understand the steps you've already taken

- 020 7469 0262
- info@cardinus.com

#### Move more, feel better



Stand up and change your position frequently. Aim to **move every 15 to 20 minutes** or whenever you notice poor posture or experience fatigue.

Still unsure? Contact:

Log into Healthy Working to find new ways to combat poor posture

cardinus.com020 7469 0262

info@cardinus.com

## Three tips for elated arms and stressfree movement

Make sure your **wrists do not bend** up, down or sideways while using the keyboard or mouse.

Make sure your seat **height is adjusted** to help prevent shrugging or hunching your shoulders.

Make sure you do **not need to overstretch** or reach for your mouse or keyboard.


Still unsure? Contact:

Log into Healthy Working to find ways to stop other aches and pains throughout the body



cardinus.com

020 7469 0262



## Are you sitting comfortably?

Adjust the tilt of your backrest so that your **upper body is leaning back slightly.** An angle of 90°-120° is (usually) most comfortable.

Still unsure? Contact:

Log into Healthy Working for more comfort-giving, happiness-inducing tips

- 020 7469 0262
- info@cardinus.com

### Three tips for monitor happiness

#### **Position is key**

Ensure your monitor is free from glare and reflections

#### **Eye level**

Your eyes should be level with the top of the screen's viewing area

#### Arm's length

Keep it at arm's length (roughly) so you do not strain your eyes

Still unsure? Contact:

#### Log into Healthy Working to keep strains and pains at bay!

Cardinus



info@cardinus.com




### Look into the future

Staring at one point places prolonged stress on the eye muscles. Every 20 minutes focus on a distant object for 20 seconds, allowing your eyes to relax and recover.

Still unsure? Contact:

Log into Healthy Working for help with refocusing the eyes

cardinus.com
020 7469 0262
info@cardinus.com



#### lf you're dining, don't go 'al-desko'

As many as two thirds of office workers eat lunch at a desk. This is bad news for productivity and mental fatigue. So get up from the desk and **hit the break out room!** 

Still unsure? Contact:

Log into Healthy Working to find ways to stop fatigue in its tracks

- 020 7469 0262
- info@cardinus.com

INSERT YOUR LOGO HERE

## Do you feel supported?



To help your back support your weight, your feet should be flat on the floor or supported by your knees, which should be positioned slightly lower than your hips.

Still unsure? Contact:

Log into Healthy Working to understand how the way you sit can cause you pain cardinus.com020 7469 0262info@cardinus.com



# Jump up and get down!

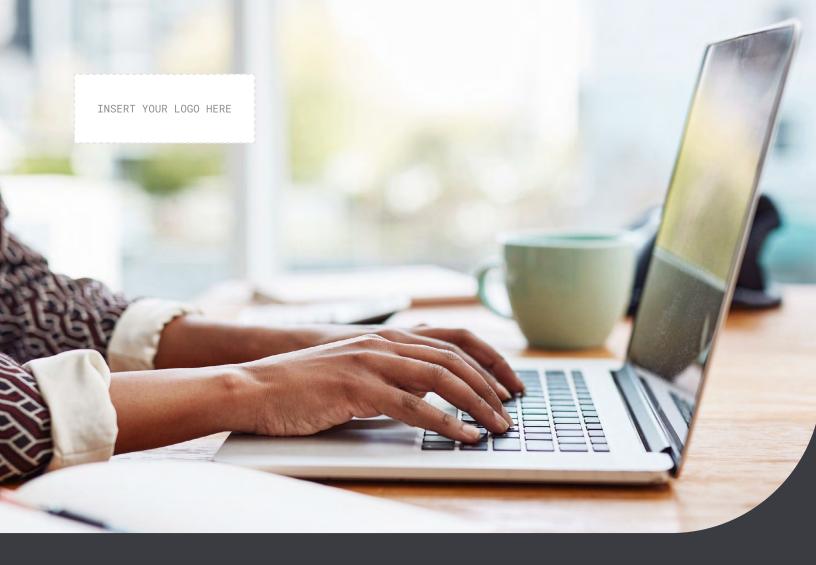
Get up and move around periodically so that you aren't using the computer for long periods of time without a break. A 10 minute break every hour should help!

Still unsure? Contact:

Log into Healthy Working to help you reduce your aches and pains

cardinus.com020 7469 0262

info@cardinus.com



#### Keep your keyboard close...

Ideally, your keyboard should be **10-15cm away** from the front of your desk. If it's further away, you might consider making some adjustments.

Still unsure? Contact:

Log into Healthy Working to learn how to position the rest of your desk's equipment

- 020 7469 0262
- info@cardinus.com

### Don't forget to blink

Research shows that **computer users blink less** when staring at their screen, increasing the likelihood of **eyes becoming dry**.



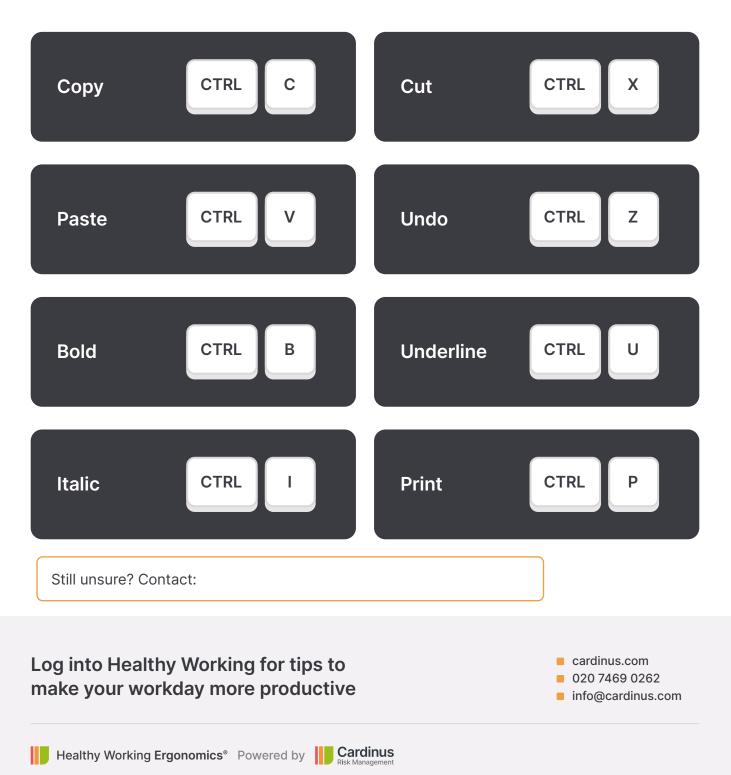
Still unsure? Contact:


Log into Healthy Working and take your next step towards greater wellbeing!

cardinus.com
020 7469 0262
info@cardinus.com

### Tap, tap, complete

Reduce mouse use by learning a few keyboard shortcuts:





#### Learn to love the letter L

Keep an L shape between your upper and lower arms when typing so that you maintain a relaxed neutral posture.

Still unsure? Contact:

Log into Healthy Working to learn how to maintain a relaxed and neutral posture

- 0207 469 0200
- info@cardinus.com